Numbers

Data for Kajima Group

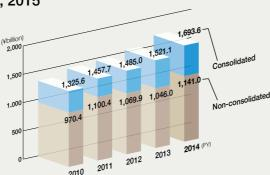
A review of Kajima's data for FY 2014 ended March 31, 2015

Revenues

¥1,693.6 billion

Overseas Revenues / **Total Revenues Ratio**

19.3%



Revenues, by Region

Japan	80.7 %
North America	11.4
Europe	1.4
Asia	7.6
Other regions	(1.1)

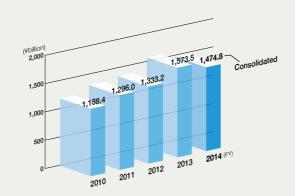
Construction Contract Awards

¥1,474.8 billion

Percentage of Net Sales from No-Bid Contracts

(Non-Consolidated)

48.2%



Percentage of Net Sales from Design-Build Contracts

(Non-Consolidated)

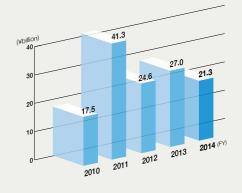
44.9%

Recurring Profit

¥21.3billion

Research and **Development Cost**

¥7.7_{billion}



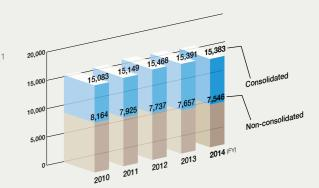
Recycling Rate for Construction Waste

See page 57

(excluding sludge)

Number of Employees (Consolidated)¹

15,383



Number of Women in Managerial

Track (Non-Consolidated)²

Number of Women in Managerial Positions (Non-Consolidated)²



1 As of March 31 of the fiscal year